IT-234 – database concepts

UNIT 8 – USING SQL COMMANDS TO QUERY DATA IN MORE THAN ONE TABLE



You have explored gathering data from one table.

In this unit, you will be combining data from two or more tables to produce a result set.



This technique is how you can get a lot of useful data from the database, but it requires knowledge of how the tables are laid out.



We can join tables (or views) whenever we need data from more than one table in our query results.

In SQL, you specify joins by listing the tables or views to be joined after the FROM clause of the SELECT statement.

The SQL JOIN clause is used with the FROM table specifications to combine records from two or more tables in a database.

A JOIN is a means for combining fields from two tables by using values common to each.



Subqueries are another means for extracting data from multiple tables in a SQL query.



A subquery refers to a query (SELECT statement) that is contained in, and thus is subordinate to, another query.



Subqueries offer a very flexible way of selecting data.

Unions combine the results from multiple SELECT queries into a consolidated result set.

A union can be used if certain conditions are met. Each SELECT statement within UNION must have the same number of columns.

The columns must have similar data types. The columns in each SELECT statement must also be in the same order.

After completing this unit, you should be able to:

 Use advanced SQL statements to manage and interact with data from more than one table.

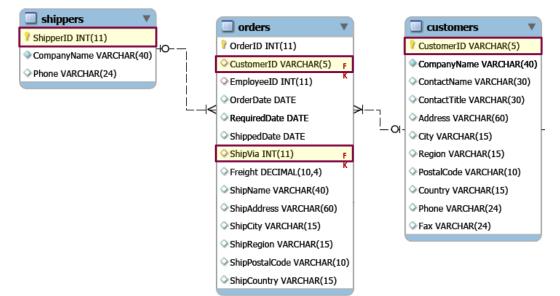
SQL Joins

In a relational database, data is distributed in multiple logical tables.

To get a complete meaningful set of data, you need to query data from these tables via joins.

SQL Server supports many kinds of joins including inner join, left join, right join, full outer join, and cross join.

Each join type specifies how SQL Server uses data from one table to select rows in another table. Example tables from Northwind database:



SQL Joins

SQL INNER JOIN

- The INNER JOIN keyword selects records that have matching values in both tables.
- Syntax:

SELECT column_name(s)
FROM table1
INNER JOIN table2
ON table1.column_name = table2.column_name;

INNER JOIN table1 table2

We can create the following SQL statement (that contains an INNER JOIN), that selects records that have matching values in both tables:

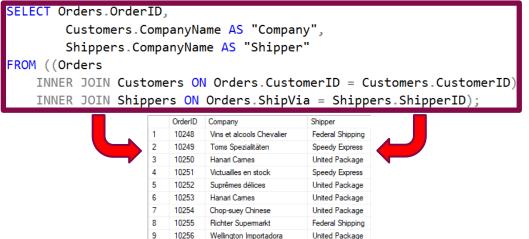
SQL INNER JOIN

SELECT Orders.OrderID, Customers.CompanyName FROM Orders

INNER JOIN Customers ON Orders.CustomerID = Customers.CustomerID;



The following SQL statement selects all orders with customer and shipper

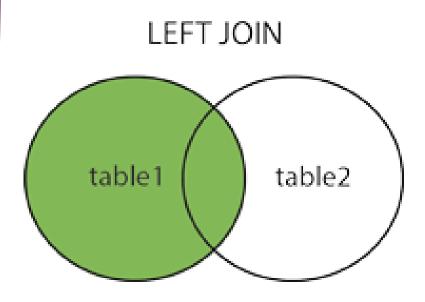


SQL INNER JOIN – Three tables

SQL LEFT OUTER JOIN

- The LEFT JOIN keyword returns all records from the left table (table1), and the matching records from the right table (table2).
- The result is 0 records from the right side, if there is no match.

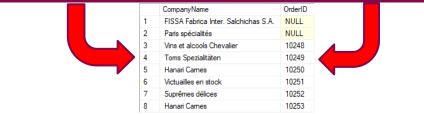
SELECT column_name(s)
FROM table1
LEFT JOIN table2
ON table1.column_name = table2.column_name;



The following SQL statement will select all

customers, and any orders they might

SELECT Customers.CompanyName, Orders.OrderID FROM Customers LEFT JOIN Orders ON Customers.CustomerID = Orders.CustomerID ORDER BY Orders.OrderID;



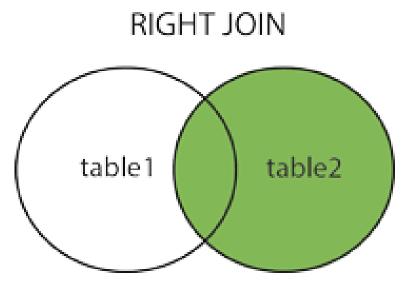
Note: The LEFT JOIN keyword returns all records from the left table (Customers), even if there are no matches in the right table (Orders).

SQL LEFT OUTER JOIN

SQL right OUTER JOIN

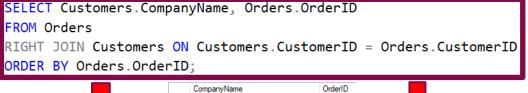
- The RIGHT JOIN keyword returns all records from the right table (table2), and the matching records from the left table (table1).
- The result is 0 records from the left side, if there is no match.

SELECT column_name(s)
FROM table1
RIGHT JOIN table2
ON table1.column_name = table2.column_name;



The following SQL statement will select all

customers, and any orders they might





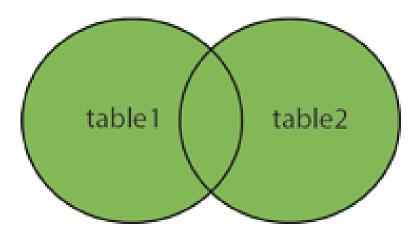
Note: The RIGHT JOIN keyword returns all records from the right table (Customers), even if there are no matches in the left table (Orders).



SQL full OUTER JOIN

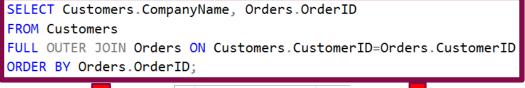
The FULL OUTER JOIN keyword returns all records when there is a match in left (table1) or right (table2) table records. SELECT column_name(s)
FROM table1
FULL OUTER JOIN table2
ON table1.column_name = table2.column_name
WHERE condition;

FULL OUTER JOIN



The following SQL statement selects all

customers and all orders:





Note: The FULL OUTER JOIN keyword returns all matching records from both tables whether the other table matches or not. So, if there are rows in "Customers" that do not have matches in "Orders", or if there are rows in "Orders" that do not have matches in "Customers", those rows will be listed as well.



SQL Self Join

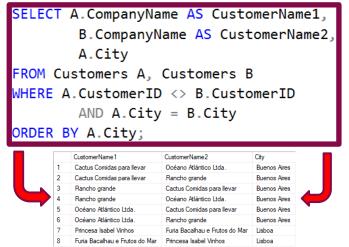
A self join is a regular join, but the table is joined with itself.

Syntax:

SELECT column_name(s)
FROM table1 T1, table1 T2
WHERE condition;

T1 and T2 are different table aliases for the same table.

The following SQL statement matches customers that are from the same city:



SQL Self Join

SQL UNION Operator

- The UNION operator is used to combine the result set of two or more SELECT statements.
 - Every SELECT statement within UNION must have the same number of columns
 - The columns must also have similar data types
 - The columns in every
 SELECT statement must also
 be in the same order

SQL UNION Operator

UNION Syntax:

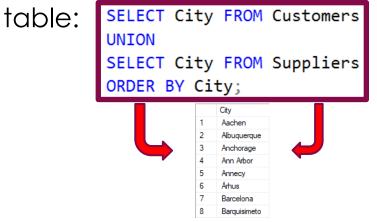
SELECT column_name(s) FROM table1 UNION SELECT column_name(s) FROM table2;

The UNION operator selects only distinct values by default.

To allow duplicate values, use UNION ALL:

SELECT column_name(s) FROM table1
UNION ALL
SELECT column_name(s) FROM table2;

The following SQL statement returns the cities (only distinct values) from both the "Customers" and the "Suppliers"



SQL UNION Operator

The following SQL statement returns the German cities (only distinct values) from both the "Customers" and the "Suppliers" table:



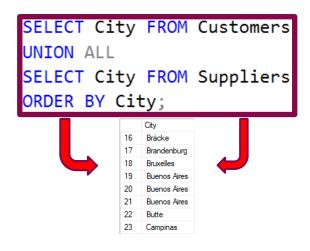
SQL UNION Operator

The following SQL statement lists all customers and suppliers:

SELECT ' FROM Cus UNION			' AS Type, Con	itactName	e, City,	Country
SELECT ' FROM Sup		· · · · ·	', ContactName	e, City,	Country	,
ORDER B	•		Name:			
L						J
		Туре	ContactName	City	Country	
	1	Customer	Alejandra Camino	Madrid	Spain	
	2	Customer	Alexander Feuer	Leipzig	Germany	
	3	Customer	Ana Trujillo	México D.F.	Mexico	
	4	Customer	Anabela Domingues	Sao Paulo	Brazil	
	5	Customer	André Fonseca	Campinas	Brazil	
	6	Customer	Ann Devon	London	UK	
	7	Supplier	Anne Heikkonen	Lappeenranta	Finland	
	8	Customer	Annette Roulet	Toulouse	France	
	9	Supplier	Antonio del Valle Saavedra	Oviedo	Spain	
	10	Customer	Antonio Moreno	México D.F.	Mexico	
	11	Customer	Aria Cruz	Sao Paulo	Brazil	
	12	Customer	Art Braunschweiger	Lander	USA	
	13	Supplier	Beate Vileid	Sandvika	Norway	

SQL UNION Operator

The following SQL statement returns the cities (duplicate values also) from both the "Customers" and the "Suppliers" table:



SQL UNION Operator

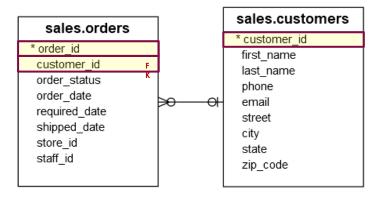
SQL subquery

A subquery is a query nested inside another statement such as SELECT, INSERT, UPDATE, or DELETE.

- In place of an expression
- > With IN or NOT IN

- With ANY or ALL
- > With EXISTS or NOT EXISTS
- In UPDATE, DELETE, or INSERT statement
- > In the FROM clause

Example tables:





The following statement shows how to use a subquery in the WHERE clause of a SELECT statement to find the sales orders of the customers who locate in New York:



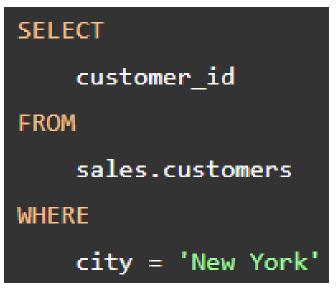
SQL subquery

SQL subquery

Here is the result:

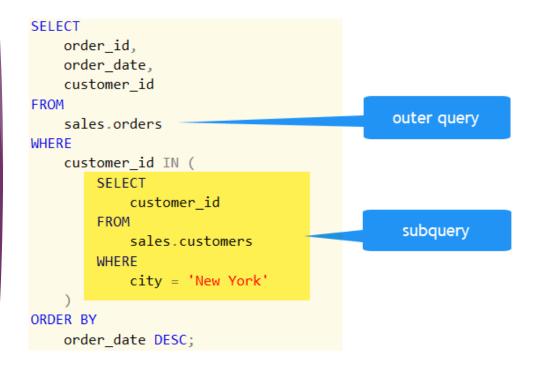
- In the example, the following statement is a subquery:
- Note that you must always enclose the SELECT query of a subquery in parentheses ().

order_id	order_date	customer_id
1510	2018-04-09	16
1351	2018-01-16	1016
1020	2017-07-23	16
572	2016-11-24	178
514	2016-10-19	927
352	2016-08-03	16
274	2016-06-17	411
182	2016-04-18	854
120	2016-03-14	327



SQL subquery

A subquery is also known as an inner query or inner select while the statement containing the subquery is called an outer select or outer query:



In the example query, the subquery executes first to get a list of customer identification numbers of the customers who locate in New York.



SQL subquery

SQL Server then substitutes customer identification numbers returned by the subquery in the IN operator and executes the outer query to get the final result set.

SQL subquery

SELECT

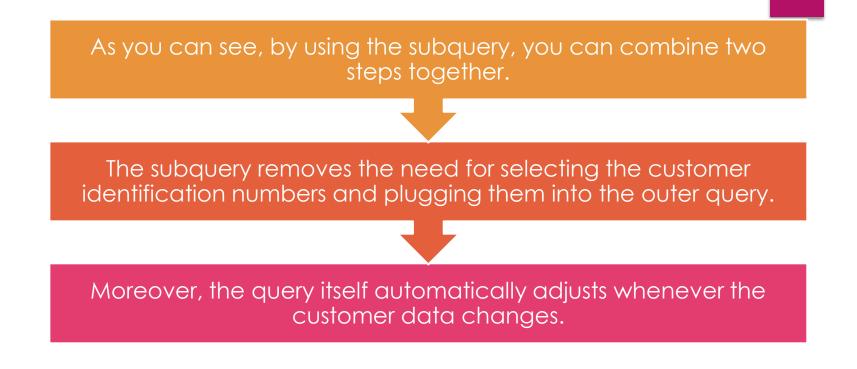
order_id, order_date, customer_id

FROM

sales.orders

WHERE

customer_id **IN (**16, 178, 327, 411, 854, 927, 1016) ORDER BY order date DESC;



SQL subquery

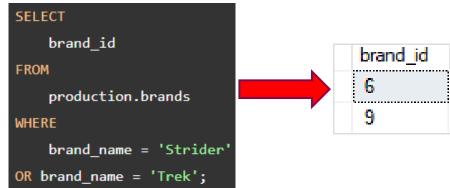
A subquery can be nested within another subquery.

SQL Server supports up to 32 levels of nesting.

SELECT		
product_name,		
list price		
FROM		
production.products		
WHERE		
list_price > (
SELECT	product_name	list_price
AVG (list price)	Surly Karate Monkey 27.5+ Frameset - 2017	2499.99
	Trek Fuel EX 7 29 - 2018	2499.99
FROM	Surly Krampus Frameset - 2018	2499.99
production.products	Surly Troll Frameset - 2018	2499.99
WHERE	Trek Domane SL 5 Disc Women's - 2018	2499.99
brand id IN (Trek 1120 - 2018	2499.99
	Trek Domane SL 5 Disc - 2018	2499.99
SELÈCT	Heller Bloodhound Trail - 2018	2599.00
🖕 👝 brand_id	Heller Shagamaw GX1 - 2018	2599.00
🖕 🕒 FROM	Trek Domane S 5 Disc - 2017	2599.99
production.brands	Electra Townie Go! 8i Ladies' - 2018	2599.99
	Electra Townie Go! 8i - 2017/2018	2599.99
WHERE	Electra Townie Go! 8i - 2017/2018	2599.99
<pre>brand_name = 'Strider'</pre>	Electra Townie Go! 8i Ladies' - 2018	2599.99
OR brand_name = 'Trek'	Electra Townie Go! 8i - 2017/2018	2599.99
• • • • • • • • • • • • • • • •	Trek Domane S 6 - 2017	2699.99
	Trek Lift+ - 2018	2799.99
	Trek Conduit+ - 2018	2799.99
ORDER BY	Trek Neko+ - 2018	2799.99
list_price;		

SQL Nested subquery

First, SQL Server executes the following subquery to get a list of brand identification numbers of the Strider and Trek brands:



SQL nested subquery

SQL nested subquery

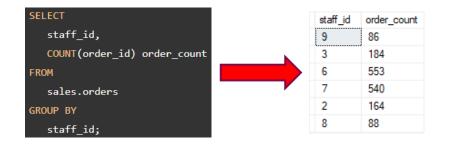
Second, SQL Server calculates the average price list of all products that belong to those brands.

SELECT
AVG (list_price)
FROM
production.products
WHERE
brand_id IN (6,9)



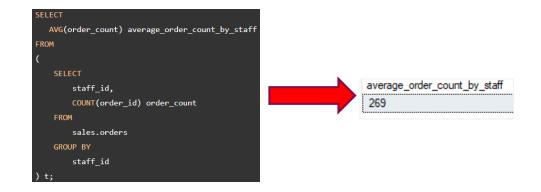
Suppose that you want to find the average of the sum of orders of all sales staff.

To do this, you can first find the number of orders by staffs:



SQL subquery – virtual table Then, you can apply the AVG() function to this result set.

Since a query returns a result set that looks like a virtual table, you can place the whole query in the FROM clause of another query like this:



SQL subquery – virtual table

SQL subquery – virtual table

The query that you place in the FROM clause must have a table alias.

In the example, **t** served as the table alias for the subquery.

To come up with the final result, SQL Server carries the following steps:

Execute the subquery in the FROM clause.

Use the result of the subquery and execute the outer query.

SQL correlated subquery



A correlated subquery is a subquery that uses the values of the outer query.

"

In other words, it depends on the outer query for its values.

•1

Because of this dependency, a correlated subquery cannot be executed independently as a simple subquery.

SQL correlated subquery

- Moreover, a correlated subquery is executed repeatedly, once for each row evaluated by the outer query.
- The correlated subquery is also known as a repeating subquery.
 - Consider the following products table:

production.products

* product_id product_name brand_id category_id model_year list_price The following example finds the products whose list price is equal to the highest list price of the products within the same category:

> list price category id

2599.99 2

5299.99 6

5299.99 6

11999.99 7

SELECT		
product name,		
/		
list_price,		
category_id		
FROM	product_name Electra Straight 8 3i (204nch) - Boy's - 2017	list_price 489.99
	Electra Townie 3i EQ (20-inch) - Boys' - 2017	489.99
	Trek Superfly 24 - 2017/2018	489.99
production.products p1	Electra Townie Go! & - 2017/2018	2599.99
	Electra Townie Commute Go! - 2018	2999.99
WHERE	Electra Townie Commute Go! Ladies' - 2018	2999.99
	Trek Boone 7 Disc - 2018	3999.99
list_price IN (Trek Powerfly 7 FS - 2018	4999.99
	Trek Powerfly 8 FS Plus - 2017 Trek Super Commuter+ 85 - 2018	4999.99 4999.99
SELECT	Trek Fuel EX 9.8 27.5 Plus - 2017	4555.55 5299.99
	Trek Remedy 9.8 - 2017	5299.99
MAX (p2.list_price)	Trek Domane SLR 9 Disc - 2018	11999.99
<pre>production.products p2 WHERE p2.category_id = p1.category_id</pre>		
GROUP BY		
p2.category_id		
)		
ORDER BY		
category_id,		
product_name;		



In the example, for each product evaluated by the outer query, the subquery finds the highest price of all products in its category.

If the price of the current product is equal to the highest price of all products in its category, the product is included in the result set.

This process continues for the next product and so on. As you can see, the correlated subquery is executed once for each product evaluated by the outer query. SQL correlated subquery



► Purpose:

- You created a relational database so that you could maximize the ability to retrieve data in a variety of ways.
- By relating the tables through the use of foreign keys, you ensured that you could pull meaningful data from more than one table.

Purpose:

This enhances an organization's data analytics ability.

UNIT 8 ASSIGNMENT

In this unit, you will use joins, subqueries, and union statements to retrieve data from more than one table.

Assignment Instructions:

- Generate SQL statements to address the problems below using the SQL Server Management Studio query window.
- You will be creating advanced SQL statements to extract data from more than one table.

Assignment Instructions:

- You will use the Northwind database for this assignment.
- Leverage the database design diagram provided in the assignment posting as a guide in forming your SQL statements.

UNIT 8 ASSIGNMENT

► Assignment Instructions:

Your assignment submittal needs to show both the generated SQL statements and confirmatory screenshots verifying task completion.

Assignment Instructions:

> Problem 1: Create a report of "seafood" and "produce" products, showing ProductID, ProductID, ProductName, and CategoryName. Incorporate an inner join condition for this query.

	ProductID	ProductName	CategoryName
1	7	Uncle Bob's Organic Dried Pears	Produce
2	14	Tofu	Produce
3	28	Rössle Sauerkraut	Produce
4	51	Manjimup Dried Apples	Produce
5	74	Longlife Tofu	Produce
6	10	Ikura	Seafood
7	13	Konbu	Seafood
8	18	Camarvon Tigers	Seafood
9	30	Nord-Ost Matjeshering	Seafood
10	36	Inlagd Sill	Seafood
11	37	Gravad lax	Seafood
12	40	Boston Crab Meat	Seafood
13	41	Jack's New England Clam Chowder	Seafood
14	45	Rogede sild	Seafood
15	46	Spegesild	Seafood
16	58	Escargots de Bourgogne	Seafood
17	73	Röd Kaviar	Seafood

Assignment Instructions:

Problem 2: List the last name, first name, title, and salary of company employees with salaries above the company average. Use a noncorrelated subquery in the SQL statement.

	LastName	FirstName	Title	Salary
1	Fuller	Andrew	Vice President, Sales	250000.00
2	Buchanan	Steven	Sales Manager	98802.00

Assignment Instructions:

Problem 3: List the average salaries for employees in Seattle and London. The averages need to be calculated on a per city basis. Use a union operation to generate the results. (Hint: Use one SQL statement to calculate the average salary for one city and another almost identical SQL statement to calculate the average salary for the other city.)

	OFFICE_CITY	AVERAGE_SALARY
1	London	66063.50
2	Seattle	55418.50

Assignment Instructions:

> Problem 4: Show the product names for products that have been ordered in quantities equal to or exceeding 120. Use a noncorrelated subquery in the SQL statement.

	ProductName
1	Schoggi Schokolade
2	Chartreuse verte
3	Jack's New England Clam Chowder
4	Manjimup Dried Apples
5	Perth Pasties
6	Pâté chinois
7	Sirop d'érable
8	Wimmers gute Semmelknödel
9	Rhönbräu Klosterbier

Assignment Instructions:

• **Problem 5**: List the supplier names and cities for suppliers that reside in the same cities as Northwind employees. Use a non-correlated subquery in the SQL statement.

	CompanyName	City
1	Exotic Liquids	Landan

Assignment Instructions:

 Problem 6: Display the names of Northwind employees that manage territories located in the Western region. Use inner joins in the SQL statement linking the Employees, EmployeeTerritories, Territories, and Region tables. Do not show duplicate employee names in the result set.

	LastName	FirstName	RegionDescription
1	King	Robert	Western
2	Suyama	Michael	Western

Assignment Instructions:

Problem 7: Display customer names, cities, and order IDs for customers residing in Madrid or Paris. Show all customers regardless of whether they have placed orders or not. Use an outer join in the SQL statement.

	CompanyName	City	OrderID
1	Bólido Comidas preparadas	Madrid	10326
2	Bólido Comidas preparadas	Madrid	10801
3	Bólido Comidas preparadas	Madrid	10970
4	FISSA Fabrica Inter. Salchichas S.A.	Madrid	NULL
5	Paris spécialités	Paris	NULL
6	Romero y tomillo	Madrid	10281
7	Romero y tomillo	Madrid	10282
8	Romero y tomillo	Madrid	10306
9	Romero y tomillo	Madrid	10917
10	Romero y tomillo	Madrid	11013
11	Spécialités du monde	Paris	10738
12	Spécialités du monde	Paris	10907
13	Spécialités du monde	Paris	10964
14	Spécialités du monde	Paris	11043

Assignment Instructions:

Problem 8: Display a combined list of supplier and shipper names along with their phone numbers. Use a union operation in the SQL statement. Present the results in alphabetical order based on CompanyName.

	CompanyName	Phone
1	Acme Enterprises	(702) 5
2	Aux joyeux ecclésiastiques	(1) 03.
3	Bigfoot Breweries	(503) 555-9931
4	Cooperativa de Quesos 'Las Cabras'	(98) 598 76 54
5	Escargots Nouveaux	85.57.00.07
6	Exotic Liquids	(171) 555-2222
7	Federal Shipping	(503) 555-9931
8	Forêts d'érables	(514) 555-2955
9	Formaggi Fortini s.r.l.	(0544) 60323
10	Gai pâturage	38.76.98.06
11	G'day, Mate	(02) 555-5914
12	Grandma Kelly's Homestead	(313) 555-5735
13	Heli Süßwaren GmbH & Co. KG	(010) 9984510
14	Karkki Oy	(953) 10956
15	Leka Trading	555-8787
16	Lyngbysild	43844108
17	Ma Maison	(514) 555-9022
18	Mayumi's	(06) 431-7877
19	New England Seafood Cannery	(617) 555-3267
20	New Orleans Cajun Delights	(100) 555-4822
21	Nord-Ost-Fisch Handelsgesellschaft mbH	(04721) 8713
22	Norske Meierier	(0)2-953010
23	Pasta Buttini s.r.l.	(089) 6547665
24	Pavlova, Ltd.	(03) 444-2343
25	PB Knäckebröd AB	031-987 65 43
26	Plutzer Lebensmittelgroßmärkte AG	(069) 992755
27	Refrescos Americanas LTDA	(11) 555 4640
28	Specialty Biscuits, Ltd.	(161) 555-4448
29	Speedy Express	(503) 555-9831
30	Svensk Sjöföda AB	08-123 45 67
31	Tokyo Traders	(03) 3555-5011
32	United Package	(503) 555-3199
33	Zaanse Snoepfabriek	(12345) 1212

Assignment Instructions:

Problem 9: Show the employee names, salaries, and countries for employees that have salaries above the average salary within their respective countries. Use a correlated subquery in the SQL statement.

	LastName	FirstName	Salary	Country
1	Buchanan	Steven	98802.00	UK
2	Fuller	Andrew	250000.00	USA

Assignment Instructions:

Problem 10: Display the names of products supplied by vendors in the USA and Norway. Show the product country in the result set. Present the results in alphabetical order by product name. Use an inner join in the SQL statement.

	ProductName	Country
1	Boston Crab Meat	USA
2	Chef Anton's Cajun Seasoning	USA
3	Chef Anton's Gumbo Mix	USA
4	Flotemysost	Norway
5	Geitost	Norway
6	Grandma's Boysenberry Spread	USA
7	Gudbrandsdalsost	Norway
8	Jack's New England Clam Chowder	USA
9	Laughing Lumberjack Lager	USA
10	Louisiana Fiery Hot Pepper Sauce	USA
11	Louisiana Hot Spiced Okra	USA
12	Northwoods Cranberry Sauce	USA
13	Sasquatch Ale	USA
14	Steeleye Stout	USA
15	Uncle Bob's Organic Dried Pears	USA

Assignment Requirements:

- Microsoft SQL Server Express and SQL Server Management Studio (SSMS) MUST be installed to complete this Assignment.
- Compose your Assignment in a Word document.

Assignment Requirements:

Embed the screenshots of your SQL statements and confirmatory output (e.g., query results) into the Word document.

The assignment is due by the final day of the Unit 8 week.

UNIT 8 ASSIGNMENT

Directions for Submitting Your Assignment:

- Name your assignment document according to this convention:
 - IT234_<YourName>_Unit8.docx (replace <YourName> with your full name).
- Submit your completed assignment to the Unit 8 Assignment Dropbox by the final day of the Unit 8 week.
- Review the Unit 8 Assignment Rubric before beginning this activity.



Any Questions?